

green means go.

#### **Evaluation Results**

Policy Advisory Committee (PAC) August 10, 2009





green means go.

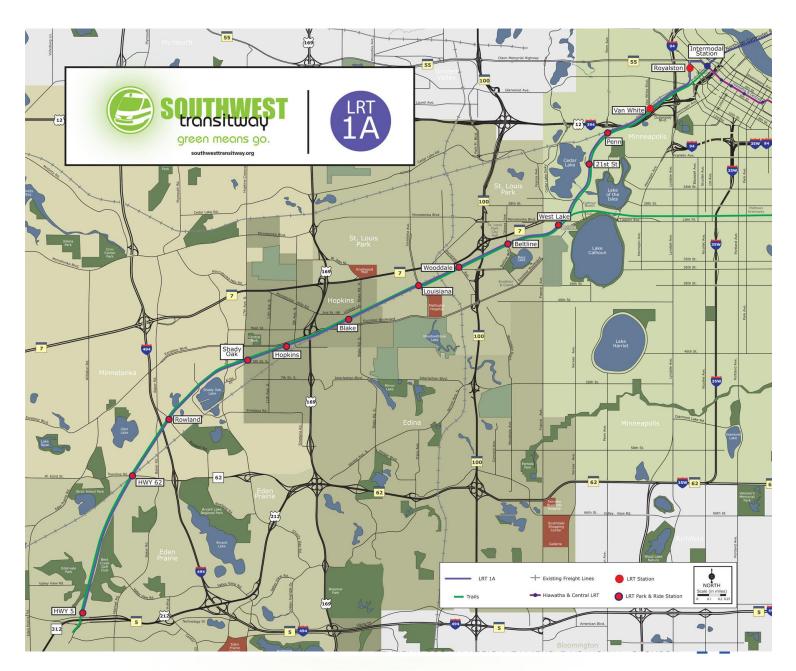
LPA Evaluation Measures Consistent with Federal Transit Administration's (FTA) New Starts Evaluation and the National Environmental Policy Act (NEPA) Guidance.

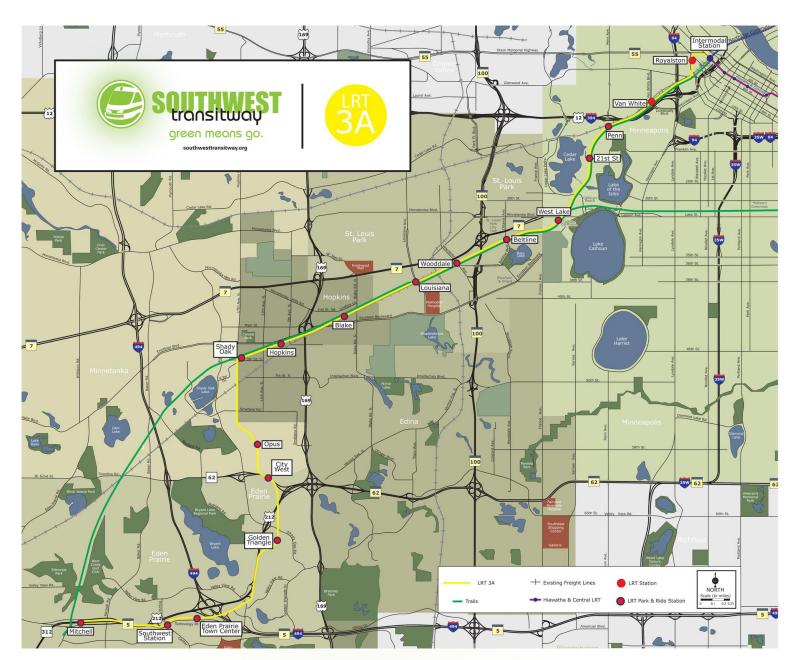
Planning Compatibility

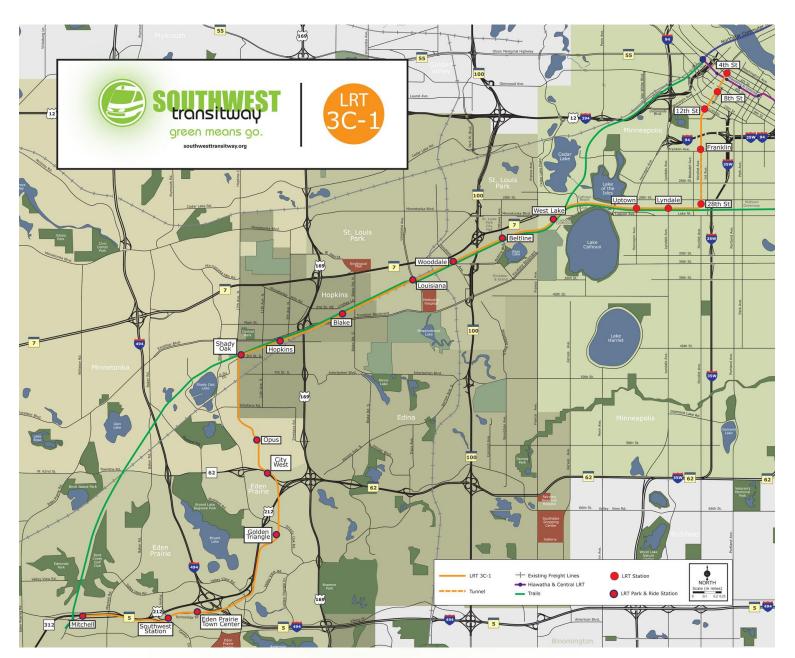
EDEN PRAIRIE MINNETONKA

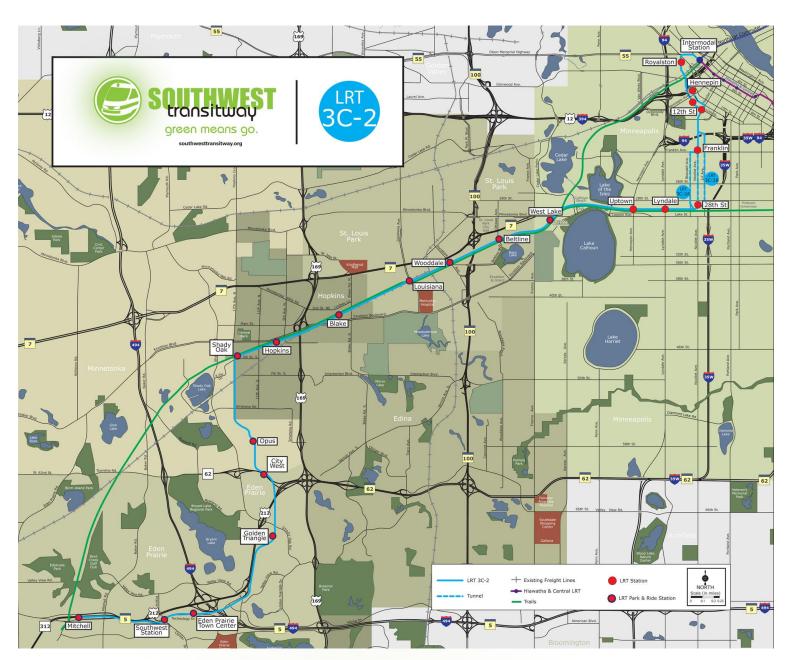
- Performance
- Other Factors
- Critical Environmental Resources

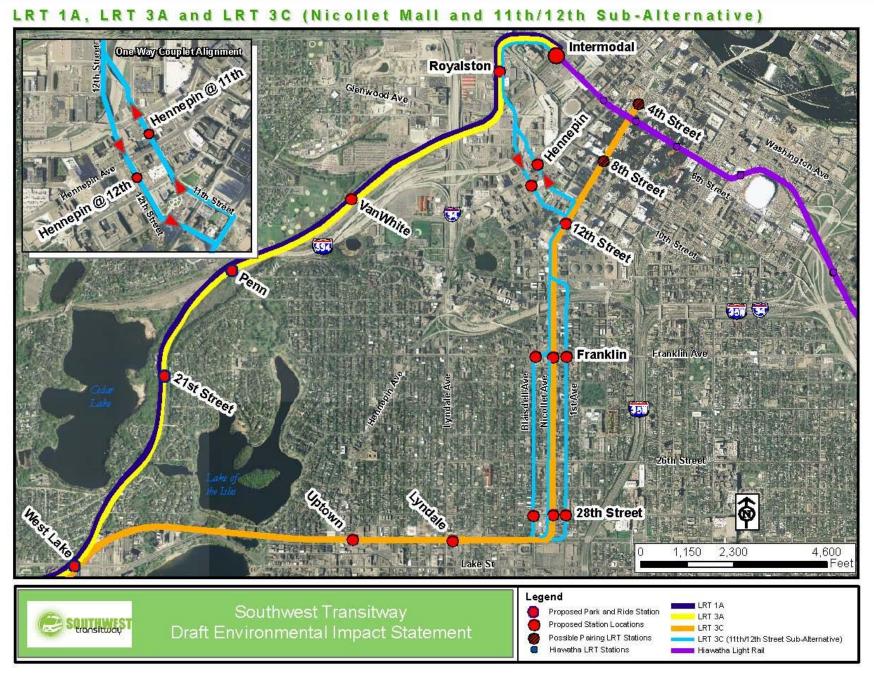














EDEN PRAIRIE MINNETONKA

green means go.

#### PERFORMANCE – Capital and Operating/Maintenance Costs

- Capital costs are defined as the one-time costs to construct the transitway, including the guideway (ballast, track and catenary system), stations, structures, right-of-way, engineering/design, administrative costs and contingencies.
- Operating costs are the costs required to operate and maintain the system.



## Capital and O/M Costs (2015)\*

Alternative	Capital Cost		Operating (Annual) Cost	
	2015	Cost/mile	2015	
LRT 1A	\$850M to \$950M	\$61M to \$68M	\$19M to \$21M	
LRT 3A	\$1.1B to \$1.25B	\$69M to \$78M	\$23M to \$25M	
LRT 3C-1 (Nicollet Mall)	\$1.5B to \$1.7B	\$91M to \$103M	\$27M to \$29M	
LRT 3C-2 (11 <sup>th</sup> /12 <sup>th</sup> Street)	\$1.6B to \$1.8B	\$94M to \$106M	\$27M to \$29M	

<sup>\*</sup> Costs are preliminary and subject to change

EDEN PRAIRIE MINNETONKA

EDINA

HOPKINS

ST. LOUIS PARK

MINNEAPOLIS



# Ridership Forecast (2030)\*

	LRT Daily Ridership	Reverse Commute Ridership	New Transit Trips	Travel Time Savings (user benefit hours)
LRT 1A	24,000 to 26,000	5,500 to 6,500	6,500 to 7,500	6,500 to 7,500
LRT 3A	28,000 to 30,000	7,500 to 8,500	7,500 to 8,500	8,500 to 9,000
LRT 3C-1 (Nicollet Mall)	24,000 to 26,000	7,500 to 8,500	7,500 to 8,500	8,000 to 9,000
LRT 3C-2 (11 <sup>th</sup> /12 <sup>th</sup> Streets)	28,000 to 30,000	7,500 to 8,500	7,500 to 8,500	7,500 to 8,500

<sup>\*</sup> Ridership numbers are preliminary and subject to change

EDEN PRAIRIE MINNETONKA

EDINA

HOPKINS

ST. LOUIS PARK

MINNEAPOLI



### Cost-Effectiveness Index (CEI)\*

Alternative	CEI		
LRT 1A	\$24 to \$26		
LRT 3A	\$28 to \$31		
LRT 3C-1 (Nicollet Mall)	\$39 to \$44		
LRT 3C-2 (11 <sup>th</sup> /12 <sup>th</sup> Street)	\$44 to \$48		

CEI = Incremental Annualized Capital Cost + Incremental Operating/Maintenance Cost

User Benefits

EDINA

EDEN PRAIRIE MINNETONKA



<sup>\*</sup> CEI values are preliminary and subject to change